



The Influence of The Value of Oil and Gas Exports and Imports on The Country's Foreign Exchange from 2010-2017

Intan Purnama^{a*}, Rizaldi Putra^a, Hidayat Syahputra^a, Fitri Yani^a, Pujiono Eddy^a ^aBusiness Faculty, Institut Bisnis dan Teknologi Pelita Indonesia, Indonesia *Corresponding Author: <u>intan.purnama@lecturer.pelitaindonesia.ac.id</u> Article History Received 25 October 2023 Revised 28 November 2023 Accepted 3 January 2024 Published 31 January 2024

ABSTRACT

International trade requires a very important source of financing, namely foreign exchange reserves. Foreign exchange reserves are the net position of foreign assets of the government and foreign exchange banks, which must be maintained for international transaction purposes. This research aims to determine the effect of oil and gas exports, namely crude oil, oil and gas products on foreign exchange reserves in Indonesia. The type of data used in this research is secondary data obtained from the Central Statistics Agency website, data taken from BPS is the value of oil and gas exports and imports for 1996-2017 and the position of foreign exchange reserves for 2005-2018. The method used in this research is the Simple Linear Regression Method which is used to see the form of relationship between variables through an equation. From the research results above, it can be concluded that oil and gas exports and imports in 2010-2017 did not have a significant effect on the country's foreign exchange reserves. This shows the lack of contribution of exports and imports of crude oil, oil and gas products in influencing the country's foreign exchange reserves.

Keywords: Oil, Gas, Export, Import, Foreign Exchange

Field: Economic, Macroeconomic, International Trade and Finance

DOI: https://doi.org/10.61230/luxury.v2i1.68

INTRODUCTION

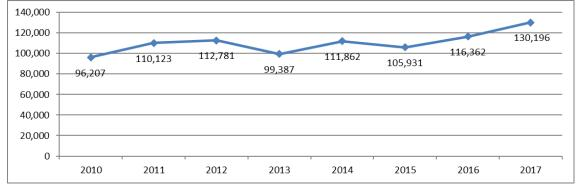
International trade requires a very important source of financing, namely foreign exchange reserves. Foreign exchange reserves are the net position of foreign assets of the government and foreign exchange banks, which must be maintained for international transaction purposes (Rachbini and Swidi, 2000: 113). Foreign exchange is needed to finance imports and pay foreign debt. Management and maintenance of foreign exchange reserves is based on the principle of obtaining optimal income. In Indonesia, regulations regarding institutions authorized to manage foreign exchange reserves are stipulated in the Law concerning Bank Indonesia No. 23 of 1999 as amended by Law No. 3 of 2004. Based on article 13 of this law, Bank Indonesia, in order to implement monetary policy, is given the authority to manage foreign exchange reserves. In managing foreign exchange reserves, Bank Indonesia can carry out various foreign exchange transactions and can receive loans (Gandhi, 2006: 7). The amount of foreign exchange reserves is influenced by exports and imports (Andrianto et al., 2023; Fadhli et al., 2022; Ngatno et al., 2022). The development of the world economy is largely determined by exports and imports carried out by countries in the world (Eddy et al., 2023; Hutabarat, 2024; Sinaga, 2024).

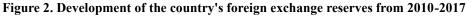


Figure 1. Development of Crude Oil Exports, Oil and Gas Products from 2010-2017

Source: Processed from customs documents of the Directorate General of Customs and Excise (PEB and PIB) obtained from the BPS website

Figure 1 can be seen that in 2010-2017 the value of Indonesian gas and oil exports in 2010 to 2011 increased then experienced fluctuations in the following year but decreased in 2015 to 2017 and the development of the value of Indonesian crude oil exports experienced fluctuations because the development was uncertain from year to year (Nyoto et al., 2023; Sari et al., 2021; Vina et al., 2021). From the graph above it can be stated that the value of exports of gas and oil products in 2010 reached US\$ 13,669.4 million and US\$ 3,967.3 million, then in the following year it experienced fluctuations but began to decline in 2015-2017 to US\$ 8,746.5 Million and US\$ 1,643.0 Million then the value of crude oil exports also experienced fluctuations in its development in 2010 amounting to US\$ 10,402.9, increasing in 2011 amounting to US\$ 13,828.7 Million, decreasing in 2012 amounting to US\$ 12,293.4 million then decreased continuously to US\$ 5,354.9 million in 2017 (Rifai et al., 2023; Saitri et al., 2023).





Source: Central Statistics Agency (BPS)

Figure 2 can be seen that in 2010-2017 the development of the country's foreign exchange reserves experienced fluctuations in 2010 amounting to US\$ 96,207 million, then increasing in 2011 amounting to US\$ 110,123 million, then increasing again in 2012 amounting to US\$ 112,781 million, decreasing in 2013 (Anton et al., 2023; Renaldo, Suhardjo, et al., 2023; Suharti & Murwaningsari, 2024; Suyono et al., 2023). Amounting to US\$ 99,387 million, then increasing in 2014 amounting to US\$ 111,862 million, decreasing again in 2015 to US\$ 105,931 million and continuing to increase until 2017 amounting to US\$ 130,196 million (Maisur, 2023; Pramesti & Renaldo, 2023; W et al., 2023).

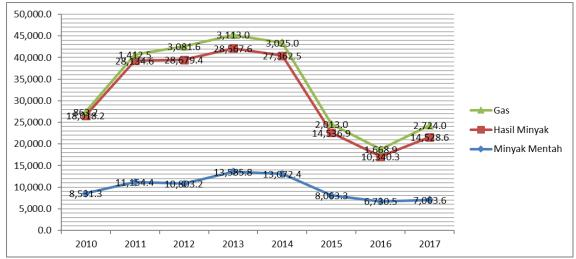


Figure 3. Development of Crude Oil Imports, Oil and Gas Products from 2010-2017

Source: Processed from customs documents of the Directorate General of Customs and Excise (PEB and PIB) obtained from the BPS website

Figure 3 can be seen that in 2010-2017 the value of Indonesian gas and oil imports from 2010 to 2011 increased then experienced fluctuations in the following year but decreased in 2015 to 2017 and the development of the value of Indonesian crude oil exports experienced fluctuations because the development was uncertain from from year to year this is not much different from the export value. From the graph above it can be stated that the value of imports of gas and oil products in 2010 reached US\$ 863.2 million and US\$ 18,028.2 million, then in the following year it experienced fluctuations but began to decline in 2015-2016 to US\$ 1,668. 9 million and US\$ 10,340.3 million and increased again in 2017, gas amounted to US\$ 2,724.0 million and oil output amounted to US\$ 14,528.6 million, then the value of crude oil exports also experienced fluctuations in development in 2010 amounting to US\$ 10,805.2 million then increased in 2011 amounting to US\$ 11,154.4 million, decreased in 2012 amounting to US\$ 10,805.2 million then decreased again in 2013 amounted to US\$ 13,585.8 million and decreased again in 2014 to 13,072.4 million then decreased again in 2015 to 2016 to 6,730.5 and rose again in 2017 to 7,063.6 (Junaedi et al., 2023; Nyoto et al., 2024; Rostania et al., 2023; Suhardjo et al., 2023).

Research purposes

This research aims to determine the effect of oil and gas exports, namely crude oil, oil and gas products on foreign exchange reserves in Indonesia.

LITERATURE REVIEW

Foreign exchange reserves

Foreign exchange reserves, which are often referred to as international reserves and foreign currency liquidity (IRFCL) or Official reserve assets, are defined as all foreign assets controlled by the monetary authority and can be used at any time, to finance imbalances in the balance of payments or in the context of monetary stability by carrying out interventions in foreign exchange market and for other purposes (Renaldo, Fadrul, et al., 2022; Renaldo, Suhardjo, et al., 2022; Suyono, Firnando, et al., 2022). Based on this definition, the benefits of foreign exchange reserves owned by a country can be used to maintain exchange rate stability and can be used to finance deficits in the balance of payments (Gandhi, 2006:1). In its development, the Indonesian national economy is known by two terms of foreign exchange reserves, namely official foreign exchange reserves (H. P. Panjaitan et al., 2023; M. Panjaitan et al., 2023; Walettina & Anton, 2022). Exchange reserve and country foreign exchange reserve, each of which has a different scope (Renaldo, Andi, et al., 2023; Rusilawati et al., 2023; Sudarno et al., 2023). First, it is the state's foreign exchange reserves which are managed, administered and administered by the central bank, in accordance with the duties assigned by Law no. 13 of 1968 (Adrian et al., 2022; Andi et al., 2022; Nasution et al., 2022; Tohan et al., 2022). Second, it includes all foreign exchange held by bodies, individuals, institutions, especially national financial institutions which are monetarily part of national wealth (Halwani, 2005 in Juniantara, 2011:34).

Export

International trade activities provide stimulation for domestic demand which causes the growth of large factory industries, along with a stable political structure and flexible social institutions (Andi, Jufrianto, et al., 2023; Andi, Puteri, et al., 2023; Purba et al., 2023; Purba et al., 2023). Based on the description above, it can be seen that exports reflect international trade activities which can provide encouragement in the dynamics of international trade growth, so that developing countries are likely to achieve economic progress on a par with more developed countries (Todaro, 2002:49). Exports are other countries' purchases of goods made by domestic companies. The most important factor that determines exports is the country's ability to produce goods that can compete in foreign markets. (Sukirno, 2008: 205). Exports will directly affect national income. However, the opposite relationship does not always apply, namely an increase in national income does not necessarily increase exports because national income can increase as a result of increases in household spending, company investment, government spending and the replacement of imported goods with domestically made goods. (Sukirno, 2008:206). Net exports are the difference between total exports and total imports of a country. If the net export value is positive, it means the export value is greater than the import value and if the net export value is negative, it means the export value is smaller than the import value (Case and Fair, 2007: 387).

Import

Imports can be interpreted as purchasing goods and services from abroad into the country with a cooperation agreement between 2 or more countries. Imports can also be said to be trade by bringing goods from abroad into Indonesian territory by complying with applicable regulations (Hutabarat, 1996:403). Import is the process of legally transporting goods or commodities from one country to another, generally in the trade process (Hutahuruk, 2020, 2021, 2022). The import process is generally the act of bringing goods or commodities from other countries into the country (Renaldo, Hafni, et al., 2022; Renaldo, Jollyta, et al., 2022; Sudarno, Renaldo, Hutahuruk, Junaedi, et al., 2022). Large imports of goods generally require intervention from customs in the sending and receiving countries. Imports are an important part of international trade (Junaedi et al., 2024; Sudarno et al., 2024). Import activities are carried out to meet people's needs (Sudarno, Renaldo, Hutahuruk, Suhardjo, et al., 2022; Suhardjo et al., 2022; Suyono, Renaldo, et al., 2022). Imported products are goods that cannot be produced or that the country can produce, but cannot meet the needs of the people (Ratnasari, 2012).

Hypothesis

The hypothesis in this research is as follows:

$H_0=\beta=0$	$H_0=\beta\geq 0$	$H_0=\beta\leq 0$
$H_1 = \beta \neq 0$	$H_1 = \beta < 0$	$H_1 = \beta > 0$

Note:

- $H_0 = \beta = 0$: It is suspected that the value of exports/imports does not have a significant effect on reserves for eign exchange in Indonesia
- $H_1 = \beta \neq 0$: It is suspected that the value of exports/imports has a significant effect on foreign exchange reserves in Indonesia
- $H_0 = \beta \ge 0$: It is suspected that the value of exports/imports does not have a negative and insignificant effect to foreign exchange reserves in Indonesia
- $H_1 = \beta < 0$: It is suspected that the value of exports/imports has a negative and significant effect on foreign exchange reserves in Indonesia
- $H_0 = \beta \le 0$: It is suspected that the value of exports/imports does not have a positive and insignificant effect to foreign exchange reserves in Indonesia.
- $H_1 = \beta > 0$: It is suspected that the value of exports/imports has a positive and significant effect on foreign exchange reserves in Indonesia.

METHODOLOGY

Data Types and Sources

The type of data used in this research is secondary data obtained from the Central Statistics Agency (BPS) website, data taken from BPS is the value of oil and gas exports and imports for 1996-2017 and the position of foreign exchange reserves for 2005-2018.

Data analysis method

The method used in this research is the Simple Linear Regression Method (Lind et al., 2018; Sekaran & Bougie, 2016) which is used to see the form of relationship between variables through an equation. In this research, this method is used to measure how much a variable influences other variable, namely the influence of exports on the country's foreign exchange reserves.

$$Y_i = \beta_0 + \beta_1 X_i + \epsilon_i$$
 (i = 1, 2, ..., n)

Where:

Y_i is the value of the dependent variable at the i-th observation

 β_0 and β_1 are model parameters

 ε_i is the error component (the influence of other independent variables besides variable X)

X_i is the value of the independent variable X at the ith observation

N is the number of observation data (samples)

RESULTS AND DISCUSSION

Results

Year	Crud	le oil	Oil Yield Gas		Oil Yield	Gas		National Foreign
rear	Export	Import	Export	Import	Export	Import	Exchange Reserves	
2010	10.402,9	8.531,3	3.967,3	18.018,2	13.669,4	863,2	96.207	
2011	13.828,7	11.154,4	4.776,8	28.134,6	22.871,5	1.412,5	110.123	
2012	12.293,4	10.803,2	4.163,4	28.679,4	20.520,5	3.081,6	112.781	
2013	10.204,7	13.585,8	4.299,1	28.567,6	18.129,2	3.113,0	99.387	
2014	9.215,0	13.072,4	3.623,5	27.362,5	17.180,3	3.025,0	111.862	
2015	6.479,4	8.063,3	1.754,2	14.536,9	10.340,8	2.013,0	105.931	
2016	5.196,7	6.730,5	872,0	10.340,3	7.036,8	1.668,9	116.362	
2017	5.354,9	7.063,6	1.643,0	14.528,6	8.746,5	2.724,0	130.196	

Table 1. Sample Data

Source: Central Statistics Agency

The influence of the value of crude oil exports on the country's foreign exchange reserves

Table 2. Test Results

Regression Statistics			
Multiple R	0,465539935		
R Square	0,216727431		
Adjusted R Square	0,086182003		
Standard Error	1,007,797,484		
Observations	8		

	Coefficients	Standard Error	t Stat	P-value
Intercept	1,243,532,192.00	1,143,268,056.00	1,087,699,586.00	3,57946E-05
X Variable 1	(15,344,337.00)	1,190,891,019.00	(1,288,475,331.00)	0,245031675

df = 6(0.025 = 2.44691, 0.05 = 1.94318)

Th(t Stat)= -1.288475331

R Square = 0.216727431

Y= 124353.2192-1.5344337X

Based on the results above, it can be concluded that:

• It is suspected that the value of crude oil exports does not have a significant effect on foreign exchange reserves

- It is suspected that the value of crude oil exports has no negative and insignificant effect on foreign exchange reserves in Indonesia
- It is suspected that the value of crude oil exports has no positive and insignificant effect on foreign exchange reserves in Indonesia.

Based on the regression results above, the R2 value is 0.216727431 = 21.67%. It can be concluded that as much as 21.67% of the value of crude oil exports influences the country's foreign exchange reserves while the remaining 78.33% is influenced by other factors not included in the model.

The influence of the value of oil exports on the country's foreign exchange reserves

Table 3. Test Results

Regression Stati	stics
Multiple R	0,538886192
R Square	0,290398328
Adjusted R Square	0,172131383
Standard Error	9592,330333
Observations	8

	Coefficients	Standard Error	t Stat	P-value
Intercept	122415,114	8409,769535	14,5562983	6,59407E-06
X Variable 1	-3,843594512	2,452856823	-1,566986901	0,168161106

Df = 6(0.025 = 2.44691, 0.05 = 1.94318)

Th(t Stat)= -1.566986901

R Square = 0.290398328

Y=122415.114-3.843594512X

Based on the results above, it can be concluded that:

- It is suspected that the value of oil exports does not have a significant effect on foreign exchange reserves
- It is suspected that the value of oil exports does not have a negative and insignificant effect on foreign exchange reserves in Indonesia
- It is suspected that the value of oil exports does not have a positive and insignificant effect on foreign exchange reserves in Indonesia.

Based on the regression results above, the R2 value is 0.290398328 = 29.03%. It can be concluded that 29.03% of the value of oil exports influences the country's foreign exchange reserves while the remaining 70.97% is influenced by other factors not included in the model.

The influence of the value of gas exports on the country's foreign exchange reserves

Table 4. Test Results

	Regression Statistics		
Multiple R		0,3571	01623
R Square	R Square		21569
Adjusted R Square		-0,017891503	
Standard Error		10636,38774	
Observations		8	
Coefficients	Standard Error	t Stat	P-value

 Coefficients
 Standard Error
 t Stat
 P-value

 Intercept
 120027,7987
 10991,17024
 10,92038391
 3,49849E-05

 X Variable 1
 -0,652964339
 0,697267405
 -0,936461872
 0,385179494

Df = 6(0.025 = 2.44691, 0.05 = 1.94318)

Th(t Stat) = -0.936461872

R Square = 0.127521569

Y= 120027.7987-0.652964339X

Based on the results above, it can be concluded that:

- It is suspected that the value of gas exports does not have a significant effect on foreign exchange reserves
- It is suspected that the value of gas exports has no negative and insignificant effect on foreign exchange reserves in Indonesia
- It is suspected that the value of gas exports has no positive and insignificant effect on foreign exchange reserves in Indonesia.

Based on the regression results above, the R2 value is 0.127521569 = 12.75%. It can be concluded that 12.75% of the gas export value influences the country's foreign exchange reserves while the remaining 87.25% is influenced by other factors not included in the model.

The influence of the value of crude oil imports on the country's foreign exchange reserves

Regression Statistics		
Multiple R	0,41620839	
R Square	0,173229424	
Adjusted R Square	0,035434328	
Standard Error	10354,02758	
Observations	8	

Table 5. Test Results

	Coefficients	Standard Error	t Stat	P-value
Intercept	126672,6774	15005,72157	8,441625205	0,000150832
X Variable 1	-1,65221018	1,473571944	-1,121228038	0,305050033

Df = 6(0.025 = 2.44691, 0.05 = 1.94318)

Th(t Stat) = -1.121228038

R Square = 0.173229424

Y= 126672.6774-1.65221018X

Based on the results above, it can be concluded that:

- It is suspected that the value of crude oil imports does not have a significant effect on foreign exchange reserves
- It is suspected that the value of crude oil imports has no negative and insignificant effect on foreign exchange reserves in Indonesia
- It is suspected that the value of crude oil imports has no positive and insignificant effect on foreign exchange reserves in Indonesia.

Based on the regression results above, the R2 value is 0.173229424 = 17.32%. It can be concluded that as much as 17.32% of the value of crude oil imports influences the country's foreign exchange reserves while the remaining 82.68% is influenced by other factors not included in the model.

The influence of the value of imported oil products on the country's foreign exchange reserves

Fable 6	. Test	Results
---------	--------	---------

Regression Statistics			
Multiple R	0,314105973		
R Square	0,098662562		
Adjusted R Square	-0,051560344		
Standard Error	10810,8668		
Observations	8		

	Coefficients	Standard Error	t Stat	P-value
Intercept	119524,1143	11940,89789	10,00964211	5,76024E-05
X Variable 1	-0,431006368	0,531833356	-0,810416201	0,448642826

Df = 6(0.025 = 2.44691, 0.05 = 1.94318)

Th(t Stat)= -0.810416201

R Square = 0.098662562

Y= 119524.1143-0.431006368X

Based on the results above, it can be concluded that:

- It is suspected that the value of imported oil products does not have a significant effect on foreign exchange reserves
- It is suspected that the value of imported oil products has no negative and insignificant effect on foreign exchange reserves in Indonesia
- It is suspected that the value of imported oil products has no positive and insignificant effect on foreign exchange reserves in Indonesia.

Based on the regression results above, the R2 value is 0.098662562 = 9.86%. It can be concluded that as much as 9.86% of the value of oil imports influences the country's foreign exchange reserves while the remaining 90.14% is influenced by other factors not included in the model.

The influence of the value of imported oil products on the country's foreign exchange reserves

Table 7. Test Results

	Regression Statistics		
Multiple R	0,319843663		
R Square	0,102299969		
Adjusted R Square	-0,047316703		
Standard Error	10789,03076		
Observations	8		
Coefficients	Standard Error	t Stat	P-value

11178,56168

4,695823219

9,094867335

0,82689003

9,92255E-05

0,439937907

Df = 6(0.025 = 2.44691, 0.05 = 1.94318)

Th(t Stat)= 0.82689003

Intercept X Variable 1

R Square = 0.102299969

Y=101667.5355+3.882929403X

Based on the results above, it can be concluded that:

101667,5355

3,882929403

- It is suspected that the value of gas imports does not have a significant effect on foreign exchange reserves
- It is suspected that the value of gas imports has no negative and insignificant effect on foreign exchange reserves in Indonesia
- It is suspected that the value of gas imports has no positive and insignificant effect on foreign exchange reserves in Indonesia.

Based on the regression results above, the R2 value is 0.102299969 = 10.22%. It can be concluded that 10.22% of the value of gas imports influences the country's foreign exchange reserves while the remaining 89.78% is influenced by other factors not included in the model.

CONCLUSION

The development of export and import values in 2010-2017 experienced ups and downs or fluctuations with the average value of crude oil exports amounting to US\$ 9,122.0 million and the average value of crude oil imports amounting to US\$ 9,875.6 million then the average value of exports of oil products amounting to US \$ 3,137.4 million and the average value of oil imports was US\$ 21,271.0 million, then the average value of gas exports was US\$ 14,811.9 million and the average value of gas imports was US\$ 2,237.7 million and during the 2010-2017 period The country's average foreign exchange reserves are US\$110,356.2 million.

From the research results above, it can be concluded that oil and gas exports and imports in 2010-2017 did not have a significant effect on the country's foreign exchange reserves. This can be seen from the coefficient of determination as follows.

- The value of crude oil exports affects the country's foreign exchange reserves by 21.67%
- The value of crude oil imports affects the country's foreign exchange reserves by 17.32%
- The value of oil exports affects the country's foreign exchange reserves by 29.03%
- The value of imported oil products affects the country's foreign exchange reserves by 9.86%
- The value of gas exports affects the country's foreign exchange reserves by 12.75%
- The value of gas imports affects the country's foreign exchange reserves by 10.22%

This shows the lack of contribution of exports and imports of crude oil, oil and gas products in influencing the country's foreign exchange reserves.

REFERENCES

- Adrian, K., Purwati, A. A., Rahman, S., Deli, M. M., & Momin, M. M. (2022). Effect of Relationship Marketing, Store Image, and Completeness of Product to Customer Loyalty through Trust as Variable Intervening (Study on Pakning Jaya Trade Business). *International Conference on Business Management and* Accounting (ICOBIMA), 1(1), 164–180.
- Andi, Jufrianto, Tanjung, A. R., Komardi, D., & Purnama, I. (2023). Knowledge, Expertise, and Experience on Employee Performance at PDAM Tirta Siak Pekanbaru City. *Luxury: Landscape of Business Administration*, 1(2), 78–89. https://firstcierapublisher.com/index.php/luxury/article/view/26
- Andi, Julina, Putra, R., & Swanto, D. J. (2022). The Influence of Competency, Career Development, Compensation and Organizational Commitment on Job Satisfaction and Performance of Public Junior High School Teacher on Bangko District, Rokan Hilir Regency. *International Conference on Business* Management and Accounting (ICOBIMA), 1(1), 79–95.
- Andi, Puteri, C., & Kudri, W. M. (2023). Interpersonal Communication, Transformational Leadership, and Workload on Employees' Performance at PT Sawit Riau Makmur. *Luxury: Landscape of Business Administration*, 1(1), 33–43. https://firstcierapublisher.com/index.php/luxury/article/view/19
- Andrianto, S., Komardi, D., & Priyono. (2023). Leadership, Work Motivation, and Work Discipline on Job Satisfaction and Teacher Performance of Dharma Loka Elementary School Pekanbaru. *Journal of Applied Business and Technology*, 4(1), 30–38.
- Anton, Lorensa, S., Purnama, I., Eddy, P., & Andi. (2023). Net Profit Margin, Earnings per Share, Return on Asset, Debt Equity Ratio, and Current Ratio on Firm Value in Agricultural Sector Companies Listed on Indonesia Stock Exchange 2016-2021. *Journal of Applied Business and Technology*, 4(2), 155–167. https://doi.org/10.35145/jabt.v4i2.131
- Eddy, P., Meivina, D., Irman, M., Purnama, I., & Estu, A. Z. (2023). Health Level of PT Bank Perkreditan Rakyat Duta Perdana Using CAMELS Method Period 2016-2020. *Luxury: Landscape of Business Administration*, *1*(1), 1–11. https://firstcierapublisher.com/index.php/luxury/article/view/14
- Fadhli, A., Komardi, D., & Putra, R. (2022). Commitment, Competence, Leadership Style, and Work Culture on Job Satisfaction and Employee Performance at the Office of the Ministry of Religion, Kampar District. *Journal of Applied Business and Technology*, 3(1), 56–72.
- Hutabarat, L. E. (2024). Analysis of the Internal Control System for Receivables at CV. Putra Riau Mandiri. *Luxury:* Landscape of Business Administration, 2(1), 1–25. https://doi.org/https://doi.org/10.61230/luxury.v2i1.65

- Hutahuruk, M. B. (2020). Analisis Penerapan Akuntansi pada Toko Frozrn Food Sofwa di Pekanbaru. *Eklektik: Jurnal Pendidikan Ekonomi Dan Kewirausahaan*, 3(2), 134–144.
- Hutahuruk, M. B. (2021). Pengaruh Teknologi Informasi dan Keahlian Komputer terhadap Sistem Informasi Akuntansi (Study Empiris pada PT . Putera Raja Sejahtera). *Eklektik: Jurnal Pendidikan Ekonomi Dan Kewirausahaan*, 4(2), 141–158.
- Hutahuruk, M. B. (2022). Perngaruh Kinerja Keuangan terhadap Return Saham (Studi Empiris Pada Perusahaan Real Estate Dan Property Yang Terdaftar Di Bursa Efek Indonesia Periode 2015-2019). Sains Akuntansi Dan Keuangan, 1(3), 153–161.
- Junaedi, A. T., Renaldo, N., Yovita, I., Veronica, K., & Jahrizal. (2024). Digital Culture Revolution in Improving Firm Performance in Indonesia. *Journal of System and Management Sciences*, 14(1), 452–470. https://doi.org/10.33168/JSMS.2024.0126
- Junaedi, A. T., Renaldo, N., Yovita, I., Veronica, K., & Sudarno. (2023). Digital Culture as a Moderating Factor in Increasing Digital Literacy. *Reflection: Education and Pedagogical Insights*, 1(3), 116–127. http://firstcierapublisher.com/index.php/reflection/article/view/49
- Lind, D. A., Marchal, W. G., & Wathen, S. A. (2018). Statistical Techniques in Business & Economics. In *Economics* (17th ed.). McGraw-Hill Education.
- Maisur, H. (2023). Implementation of Income and Expense Recognition at AHASS Jaya Servis. *Nexus Synergy: A Business Perspective*, 1(3), 168–192. https://firstcierapublisher.com/index.php/nexus/article/view/57
- Nasution, A. F., Safari, S., Purwati, A. A., & Panjaitan, H. P. (2022). The Effect of Service Quality and Trust on Customer Satisfaction and Loyalty at PT. Agung Toyota Harapan Raya Pekanbaru. *International Conference on Business Management and Accounting (ICOBIMA)*, 1(1), 96–108.
- Ngatno, Junaedi, A. T., & Komardi, D. (2022). Discipline, Service Orientation, Integrity, and Leadership Style on Job Satisfaction and Performance of High School Teachers in Tanah Putih District. *Journal of Applied Business and Technology*, 3(2), 153–165.
- Nyoto, R. L. V., Nyoto, & Renaldo, N. (2024). Information Technology Advancements for A Digital Economy. *Informatica* and *Digital Insight Journal*, *I*(1), 1–7. https://doi.org/https://doi.org/10.61230/informatica.v1i1.67
- Nyoto, Sudarno, Priyono, Surikin, & Renaldo, N. (2023). Emotional Intelligence, Workload, and Cyberloafing on Organizational Commitment and Performance of Teachers at the Pelalawan High School Level. *Journal of Applied Business and Technology*, 4(2), 134–143. https://doi.org/https://doi.org/10.35145/jabt.v4i2.129
- Panjaitan, H. P., Awal, M., Komardi, D., Josephus Swanto Tjahjana, D., & Purnama, I. (2023). Organizational Culture, Leadership, and Competency on Job Satisfaction and Employees Performance at the Public Works and Spatial Planning Office of Pekanbaru. *International Conference on Business Management and* Accounting (ICOBIMA), 1(2), 401–416. https://doi.org/https://doi.org/10.35145/icobima.v1i2.3065
- Panjaitan, M., Komara, A. H., & Panjaitan, H. P. (2023). Work Motivation, Training, Commitment, and Discipline on Employee Satisfaction and Performance in PT. Sumber Mas Baru Pekanbaru. International Conference on Business Management and Accounting, 1(2), 452–466. https://doi.org/https://doi.org/10.35145/icobima.v1i2.3391
- Pramesti, I. G. A. A., & Renaldo, N. (2023). Tri Hita Karana Philosophy in Ethical Leadership of Village Credit Institutions. *Nexus Synergy: A Business Perspective*, 1(2), 95–99. http://firstcierapublisher.com/index.php/nexus/article/view/41
- Purba, J. O., Christina, C., Wijaya, E., Andi, & Syahputra, H. (2023). Promotion, Brand Image, and Customer Relationship Management on Aluminum Purchase Decisions at PT Global Alumindo Perkasa. Luxury: Landscape of Business Administration, 1(1), 12–22. https://firstcierapublisher.com/index.php/luxury/article/view/16
- Putra, R., Farnila, V., Suyono, Tjahjana, D. J. S., & Renaldo, N. (2023). Determining Conceptual Model of Employee Satisfaction and Performance of PT Agung Automall inSoekarno Hatta Pekanbaru. *Luxury: Landscape of Business Administration*, 1(1), 44–52. https://firstcierapublisher.com/index.php/luxury/article/view/20
- Renaldo, N., Andi, Putri, N. Y., & Yani, F. (2023). Development of Teaching Materials for a New Accounting
Paradigm: From Concepts to Green Accounting Types. Proceeding of International Conference on Business
Management and Accounting (ICOBIMA), 1(2), 443–451.

https://doi.org/https://doi.org/10.35145/icobima.v1i2.3078

- Renaldo, N., Fadrul, Andi, Sevendy, T., & Simatupang, H. (2022). The Role of Environmental Accounting in Improving Environmental Performance through CSR Disclosure. *International Conference on Business Management* and *Accounting* (*ICOBIMA*), *I*(1), 17–23. https://doi.org/https://doi.org/10.35145/icobima.v1i1.2743
- Renaldo, N., Hafni, L., Hocky, A., Suhardjo, & Junaedi, A. T. (2022). The Influence of Digital Technology and Efficiency Strategy on Business Sustainability with Quality Management as Moderating Variables. *2nd International Conference on Business & Social Sciences*, 1464.
- Renaldo, N., Jollyta, D., Suhardjo, Fransisca, L., & Rosyadi, M. (2022). Pengaruh Fungsi Sistem Intelijen Bisnis terhadap Manfaat Sistem Pendukung Keputusan dan Organisasi. Jurnal Informatika Kaputama, 6(3), 61– 78.
- Renaldo, N., Suhardjo, & Sevendy, T. (2023). E-learning Teaching Materials: Accounting Information Systems. Journal of Applied Business and Technology, 4(2), 181–188.
- Renaldo, N., Suhardjo, Suyono, Andi, Veronica, K., & David, R. (2022). Good Corporate Governance Moderates the Effect of Environmental Performance and Social Performance on Financial Performance. *International Conference on Business Management and Accounting (ICOBIMA)*, 1(1), 1–9. https://doi.org/https://doi.org/10.35145/icobima.v1i1.2741
- Rifai, A., Prihatni, R., & Sumiati, A. (2023). Analysis of Financial and Non-Financial Factors on Fixed Assets Revaluation on Banking Companies. *Interconnection: An Economic Perspective Horizon*, 1(2), 87–99. http://firstcierapublisher.com/index.php/interconnection/article/view/37
- Rostania, W. N., Zulaihati, S., & Fauzi, A. (2023). The Influence of Self-Efficacy and Self-Control on Academic Procrastination at North Jakarta State Vocatinal Schools. *Reflection: Education and Pedagogical Insights*, 1(2), 40–50. http://firstcierapublisher.com/index.php/reflection/article/view/21
- Rusilawati, E., Purnama, I., Tjahjana, D. J. S., & Kudri, W. M. (2023). Locus of Control and Job Satisfaction on Employee Performance, Mediated by Organizational Citizenship Behavior among the Working Staff in the Accounting Department. *International Conference on Business Management and Accounting*, 1(2), 467– 474. https://doi.org/https://doi.org/10.35145/icobima.v1i2.3469
- Saitri, P. W., Mendra, N. P. Y., Pramesti, I. G. A. A., & Renaldo, N. (2023). How Firm Characteristics Affect the Dividend Policy of Listed Banking Companies on The Indonesian Stock Exchange in 2019-2021. *Interconnection: An Economic Perspective Horizon*, 1(1), 37–50. https://firstcierapublisher.com/index.php/reflection/article/view/28
- Sari, Chandra, T., & Panjaitan, H. P. (2021). The Effect of Company Size and DER on ROA and Company Value in the Food and Beverage Sub Sector on the Indonesia Stock Exchange (IDX). *Journal of Applied Business* and Technology, 2(2), 134–141.
- Sekaran, U., & Bougie, R. (2016). Research Method for Business A Skill-Building Approach Seventh Edition (Seventh Ed). John Wiley & Sons. https://doi.org/10.1007/978-94-007-0753-5_102084
- Sinaga, S. O. (2024). Analysis of Determining the Cost of Goods Production Using the Full Costing Method as a Basis for Determining the Selling Price of Rubber Rubber at PT. Sinar Belantara Indah. *Luxury: Landscape of Business Administration*, 2(1), 26–58. https://doi.org/https://doi.org/10.61230/luxury.v2i1.66
- Sudarno, Hutahuruk, M. B., Prayetno, M. P., Renaldo, N., Taylor, J. A., & Harrison, E. (2024). Educational Tactics through Social Marketing: Enhancing Awareness and Community Participation in Building a Quality Education Environment. *Reflection: Education and Pedagogical Insights*, 1(4), 203–215. https://doi.org/https://doi.org/10.61230/reflection.v1i4.64
- Sudarno, Renaldo, N., Hutahuruk, M. B., Junaedi, A. T., & Suyono. (2022). Teori Penelitian Keuangan. In Andi (Ed.), *Literasi Nusantara*. CV. Literasi Nusantara Abadi.
- Sudarno, Renaldo, N., Hutahuruk, M. B., Suhardjo, Suyono, Putri, I. Y., & Andi. (2022). Development of Green Trident Measurements to Improve Environmental Performance: Literature Study. *International Journal of* Advanced Multidisciplinary Research and Studies, 2(1), 53–57.
- Sudarno, Safitri, H., Junaedi, A. T., Tanjung, A. R., & Hutahuruk, M. B. (2023). Effect of Leadership Style, Work Discipline, and Competency on Job Satisfaction and Performance of Dapodik Operator Employees in Bengkalis District. *Proceeding of International Conference on Business Management and Accounting* (ICOBIMA), 1(2), 385–400. https://doi.org/https://doi.org/10.35145/icobima.v1i2.3059

- Suhardjo. (2023). Differences in GDP Growth by Field of Business and GDP Growth by Expenditures, 1Q 2019. *Interconnection:* An Economic Perspective Horizon, 1(2), 80–86. https://firstcierapublisher.com/index.php/interconnection/article/view/35
- Suhardjo, Renaldo, N., Andi, Sudarno, Hutahuruk, M. B., Suharti, & Veronica, K. (2022). Bonus Compensation and Real Earnings Management: Audit Committee Effectiveness as Moderation Variable. *The Accounting Journal of BINANIAGA*, 07(01), 89–102. https://doi.org/10.33062/ajb.v7i1.495
- Suhardjo, Renaldo, N., Sevendy, T., Rusgowanto, F. H., & Pramesti, I. G. A. A. (2023). Chi-Square and 2-Way ANOVA for Accounting Students: Analysis of Natural Gas Sales Volume by Pipeline by Customer Type in Indonesia. *Reflection: Education and Pedagogical Insights*, 1(1), 34–39. https://firstcierapublisher.com/index.php/reflection/article/view/7
- Suharti, & Murwaningsari, E. (2024). The Effect of Profit Persistency, Business Risk and Capital Structure on Earnings Return Coefficient with Good Corporate Governance as Moderating Variable. *Journal of Applied Business and Technology*, 5(1), 1–7. https://doi.org/https://doi.org/10.35145/jabt.v5i1.158
- Suyono, Ayu, D., Rusilawati, E., Kudri, W. M., & Renaldo, N. (2023). Marketing Mix on Customer Satisfaction at the Tax Consulting Office Dr. Sudarno, S. Pd., M. M., BKP and Colleagues Pekanbaru. *Journal of Applied Business and Technology*, 4(2), 198–213. https://doi.org/https://doi.org/10.35145/jabt.v4i3.135
- Suyono, Firnando, F., Yuliendi, R. R., Sudarno, & Putri, N. Y. (2022). The Effect of Quality Service on Client Satisfaction and Loyalty in Tax and Management Consultant Office. *International Conference on Business* Management and Accounting (ICOBIMA), 1(1), 213–228.
- Suyono, Renaldo, N., Suhardjo, Sevendy, T., & Hia, E. R. (2022). Analisis Pengaruh DER dan CR terhadap ROA dan Harga Saham pada Perusahaan Manufaktur yang Terdaftar di BEI Periode 2015-2019. *Bilancia: Jurnal Ilmiah Akuntansi*, 6(2), 170–179. http://www.ejournal.pelitaindonesia.ac.id/ojs32/index.php/BILANCIA/index
- Tohan, Nyoto, & Chandra, T. (2022). The Effect of Teacher's Competence on the Vocational High School Teachers' Work Satisfaction and Performance in Prajnamitra Maitreya Foundation, Riau. *International Conference on Business Management and Accounting (ICOBIMA)*, 1(1), 193–212.
- Vina, J., Junaedi, A. T., & Panjaitan, H. P. (2021). Determinants of Profitability and Capital Structure in KOMPAS100 Index Companies Year 2016-2020. *Journal of Applied Business and Technology*, 2(3), 233– 242.
- W, W. W., Utaminingtyas, T. H., & Fauzi, A. (2023). The Effect of Tax Collection, Tax Audit, and Taxpayer Compliance on Corporate Income Tax Revenue at The Tax Service Office Pratama Pancoran. Nexus Synergy: A Business Perspective, 1(2), 84–94. https://firstcierapublisher.com/index.php/nexus/article/view/44
- Walettina, S., & Anton. (2022). Analysis the Effect of Tax Policy, Tax Amnesty Programme, Economic Growth, Inflation and Individual Taxpayer Compliance on Tax Receipt in Pekanbaru. *International Conference on Business Management and Accounting (ICOBIMA)*, 1(1), 24–39.